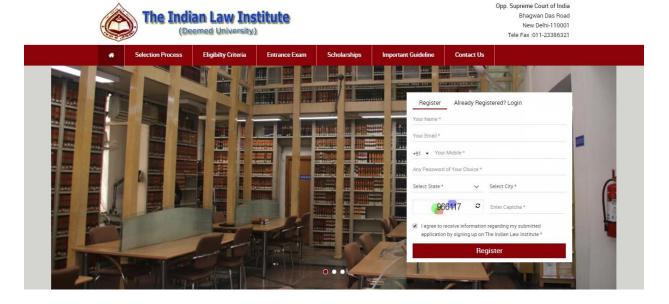
HOW TO APPLY

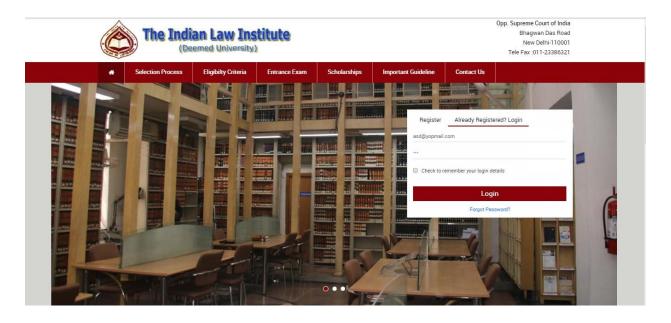
1. New Candidates need to fill in their details in the "Register" tab in order to sign up.



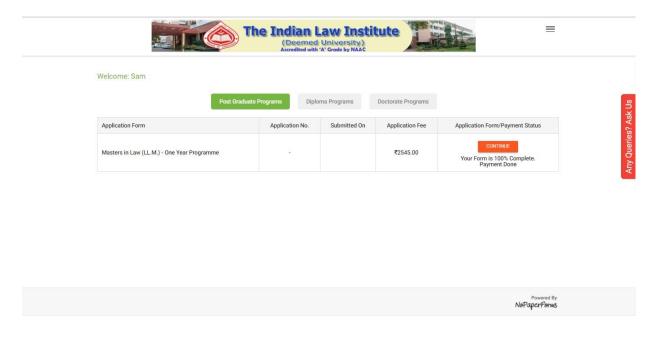
Note:

- 1. Candidates need to provide their valid email id and mobile number for verification.
- 2. OTP will be received once a candidate provides a valid mobile number.
- 3. After providing all the details a verification email will also be received.
- 4. Candidates need to verify their account on the provided link on email.

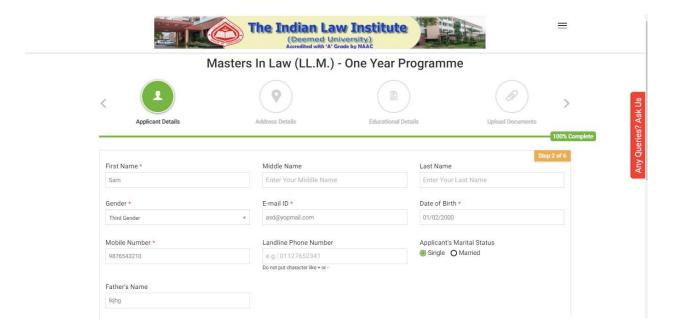
2. Registered candidates can login into their accounts using email and password.



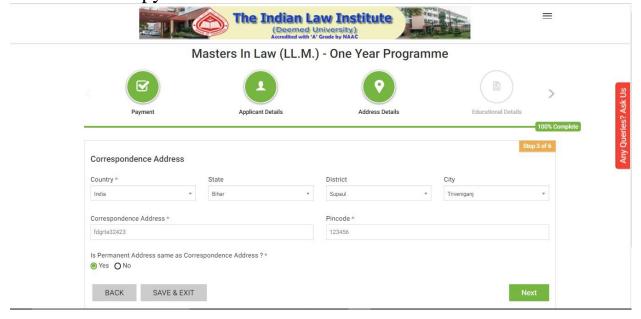
3. Post login, candidates need to select the course which they wish to apply for. This can be one of three options mentioned on top of the dashboard page as shown below.

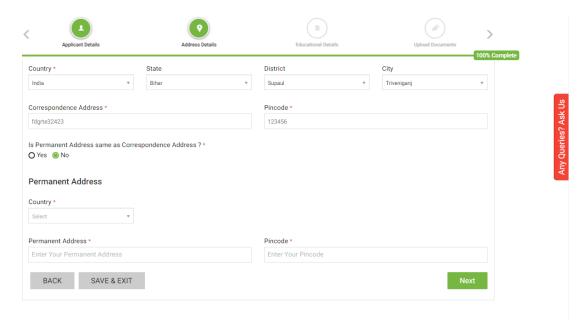


4. Candidates need to diligently fill up "Personal Detail's" section as a next step One may click on "Next" button to continue or on "Save and Exit" button to return back to dashboard click on x.

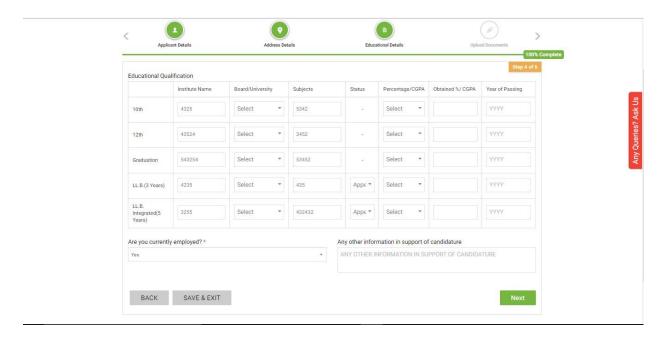


5. Candidates need to provide their address details on Page-2, In case your correspondence is same as your permanent address, you can check mark on the check-box below "Correspondence Address" section to copy over the same.

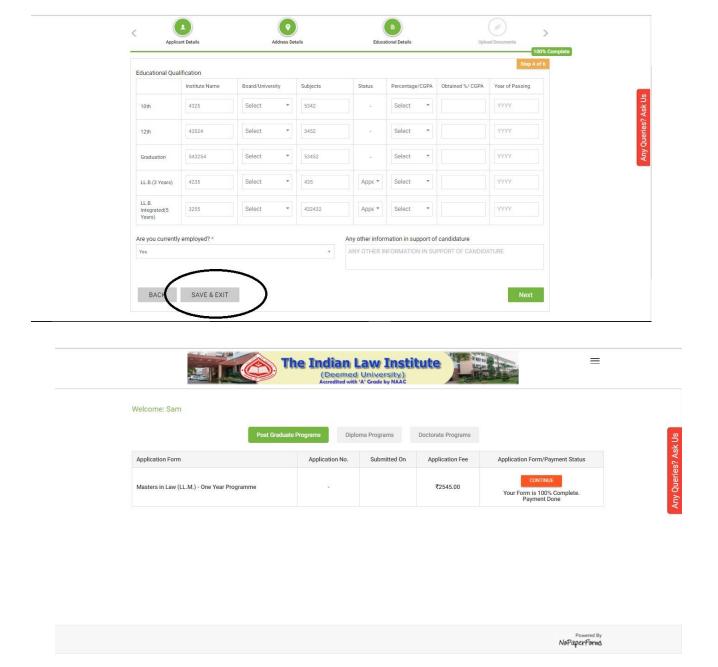




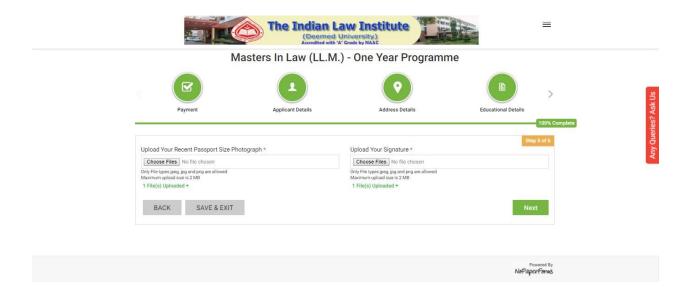
6. Candidates need to provide their academic details on Page. You may also provide details of work experience(if any) by selecting yes in the drop down.



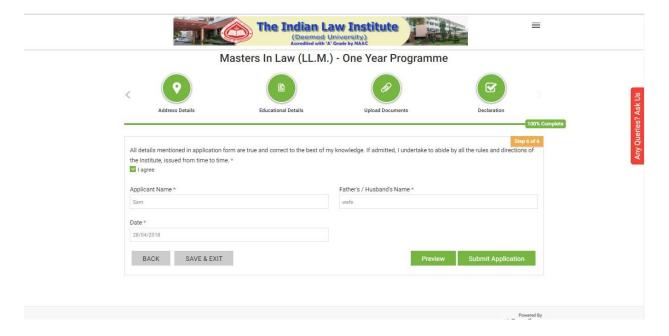
7. Candidates can return to their dashboard from any page by just clicking on save and exit button, their data will be saved automatically. In case of any connection lost data will be saved and candidate will be redirected to the same page from where he left.



8. All the required documents need to be uploaded on Page-5. Candidates should be ready with their required documents.

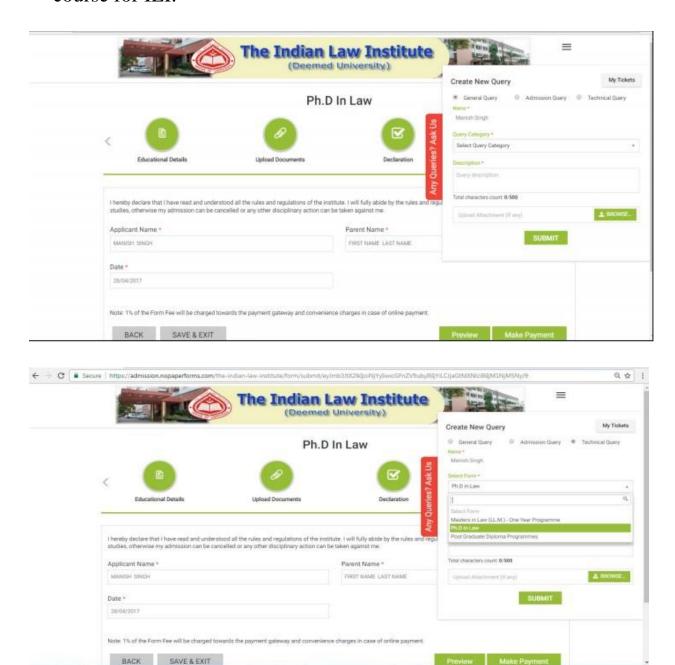


9. Candidate need to check his name, fathers name and date on declaration page before proceeding to the payment page.



Need to click on continue button to pay the application form fee (INR 50 as handling charges and 1.75% of the Form Fee will be charged towards the payment gateway and convenience charges in case of online payment).

10. Candidate can raise their query against General, Admission related or any technical query if they face any issues while applying for any course for ILI.



11. Candidates can even keep a track record of their queries raised under "My Tickets" on their dashboard.



